

# MAHLE Forum

Designed for Field Service



# Homepage



Login or Signup at the following URL

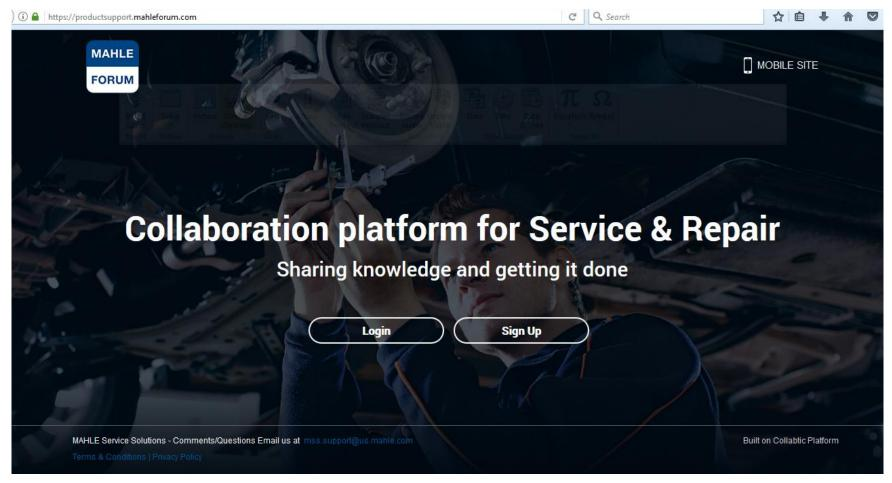
https://productsupport.mahleforum.com

Need help? Email <u>mss.support@us.mahle.com</u>

# Homepage



## https://productsupport.mahleforum.com



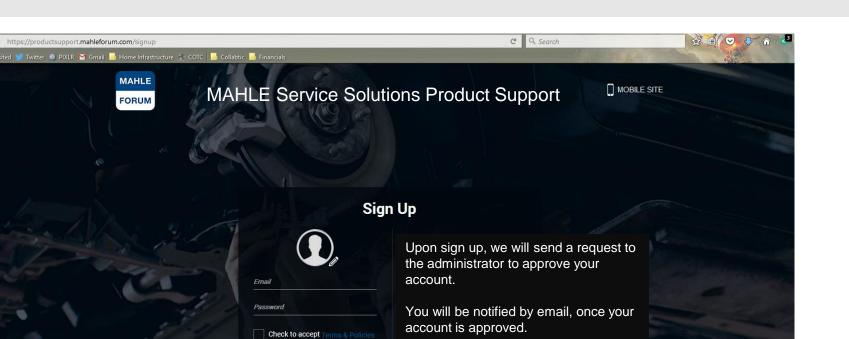
#### **NEW SIGN UP**

https://productsupport.mahleforum.com/signup

MAHLE

FORUM





Any questions, call 1-800-468-2321

Built on Collabtic Platform

Sign up requires (a) Email (b) Password (c) Business Name (d) Phone Number

Already have an account? Login

MAHLE Service Solutions - Comments/Questions Email us at

# After Sign Up

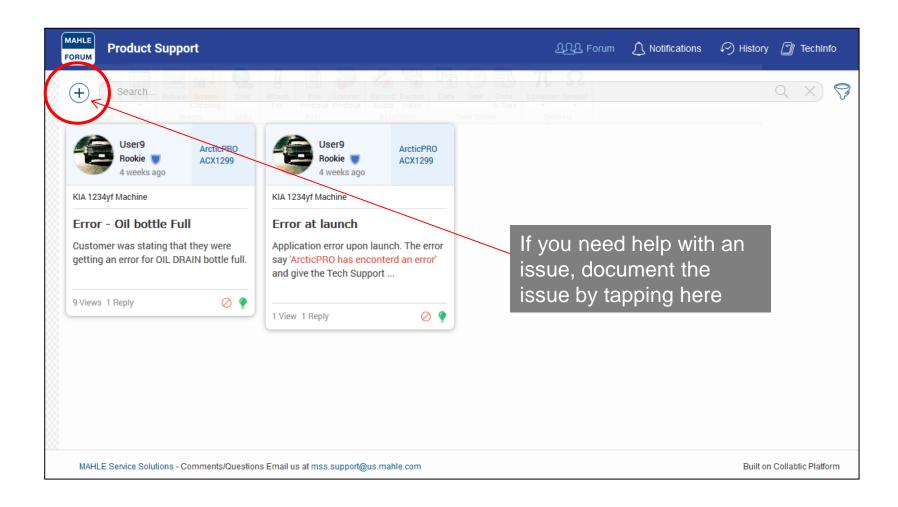


## What to expect after Sign Up?

- Once you sign up, an email request is sent to the forum administrator
- The Administrator will review the request, follow-up if there are any questions
  - We will use your signup email or phone number to contact you
- Once confirmed, administrator will approve your request and you'll get an email
- Upon receiving the email you can Login to the website

# New Threads: Tap here to start a new thread for a support required

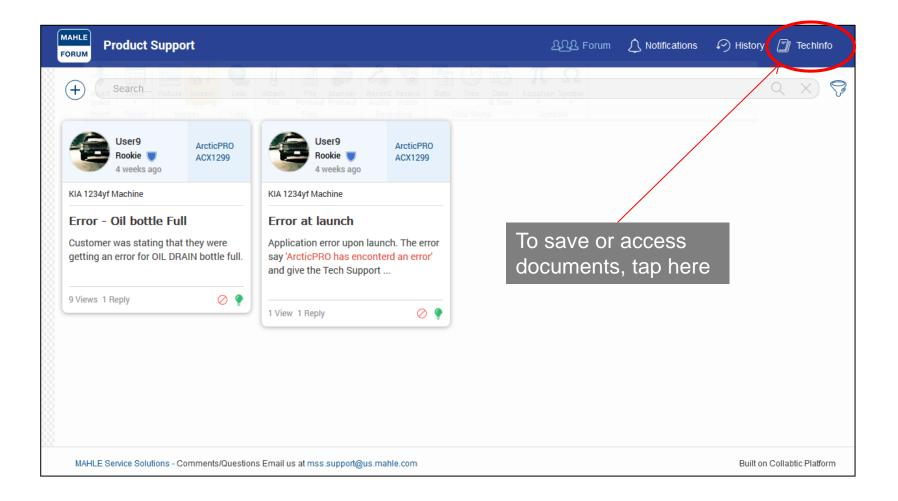






### TechInfo: Tap here to access or upload shared documents

#### Driven by performance





## **Uploading new Documents**

#### Driven by performance

